

10/20/30/50/100W/200W RGB+CCT LED Floodlight

Model No.: FUTT02 / FUTT03 / FUTT04 / FUTT05 / FUTT06 / FUTT07 / FUTT08 [0219-7]

1. Product Introduction

This product is made of a aluminium alloy bottom case and imported material covers with fashionable appearance, waterproof and dustproof, energy saving and environmental protecting, etc features. Widely used on park, apartment, gardens and street, etc.



RGB+CCT 16 Millions of colors to choose

Dimmable

Saturation control

Color temperature

Beam Angle 160°

2700~6500K



2.4G RF wireless 2.4G transmission technology



Signal transmitting & Modes synchronization



Remote control Control distance 30m



Smart phone APP control (2.4GHz gateway is needed)



Waterproof and dustproof grade IP65



Support third party voice control (2.4GHz gateway is needed)

2. Technical Parameters

FUTT02 (50W)

Input Voltage: AC100~240V 50/60Hz

Power: 50W

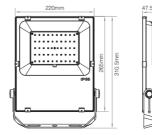
Working Temperature: -20~45°C Color Temperature: 2700K~6500K

Luminous Flux: 4200LM Light Efficiency: 85LM/W

Standby Power Consumption: 1.2W

CRI: >80 PF: >0.9 Beam Angle: 160° IP Rate: IP65 RF: 2.4GHz

Transmitting power: 6dBm Control Distance: 30m Lifespan: 50000 hours



FUTT03 (30W)

Input Voltage: AC100~240V 50/60Hz

Power: 30W

Working Temperature: -20~45°C Color Temperature: 2700K~6500K

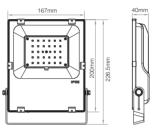
Luminous Flux: 2800LM Light Efficiency: 85LM/W

Standby Power Consumption: 1.2W

CRI: >80 PF: >0.9

Beam Angle: 160° IP Rate: IP65 RF: 2.4GHz

Transmitting power: 6dBm Control Distance: 30m Lifespan: 50000 hours



FUTT05 (10W)

Input Voltage: AC100~240V 50/60Hz

Power: 10W

Working Temperature: -20~45°C Color Temperature: 2700K~6500K

Luminous Flux: 900LM Light Efficiency: 85LM/W

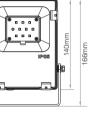
Standby Power Consumption: 0.5W

CRI:>80 PF: >0.5

Beam Angle: 160° IP Rate: IP65 RF: 2.4GHz

Transmitting power: 6dBm Control Distance: 30m Lifespan: 50000 hours





FUTT04 (20W)

Input Voltage: AC100~240V 50/60Hz

Power: 20W

Working Temperature: -20~45°C Color Temperature: 2700K~6500K

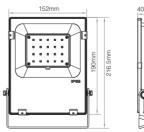
Luminous Flux: 1800LM Light Efficiency: 85LM/W

Standby Power Consumption: 0.5W

CRI:>80 PF: >0.5

Beam Angle: 160° IP Rate: IP65 RF: 2.4GHz

Transmitting power: 6dBm Control Distance: 30m Lifespan: 50000 hours



FUTT06 (10W)

Input Voltage: DC24V

Power: 10W

Working Temperature: -20~45°C Color Temperature: 2700K~6500K

Luminous Flux: 900LM Light Efficiency: 85LM/W

Standby Power Consumption: 0.5W

CRI:>80

Beam Angle: 160° IP Rate: IP65 RF: 2.4GHz

Transmitting power: 6dBm Control Distance: 30m Lifespan: 50000 hours





FUTT07 (100W)

Input Voltage: AC100~240V 50/60Hz

Power: 100W

Working Temperature: -20~45°C Color Temperature: 2700K~6500K

Luminous Flux: 8500LM Light Efficiency: 85LM/W

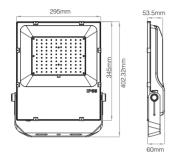
Standby Power Consumption: 0.65W

CRI:>80 PF: >0.9

Beam Angle: 160° IP Rate: IP65

RF: 2.4GHz
Transmitting power: 6dBm

Control Distance: 30m Lifespan: 50000 hours



3. Dynamic Mode Sheet

Number	Dynamic Mode	Brightness / Saturation / Speed
1	Mardi Gras	
2	Automatic color change	
3	Sam	
4	Gemstone	
5	Twilight	Adjustable
6	American	
7	Fat Tuesday	
8	Party	
9	Slow Color Splash	

FUTT08 (200W)

Input Voltage: AC100~240V 50/60Hz

Power: 200W

Working Temperature: -20~45°C Color Temperature: 2700K~6500K

Luminous Flux: 17000LM Light Efficiency: 85LM/W

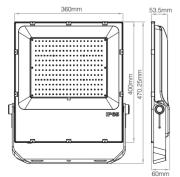
Standby Power Consumption: 0.96W

CRI:>80 PF: >0.95

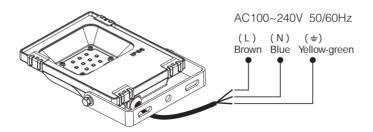
Beam Angle: 160°

IP Rate: IP65 RF: 2.4GHz

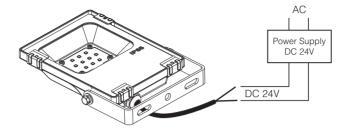
Transmitting power: 6dBm Control Distance: 30m Lifespan: 50000 hours



4. Connection Diagram



FUTT02 / FUTT03 / FUTT04 / FUTT05 / FUTT07 / FUTT08



FUTT06

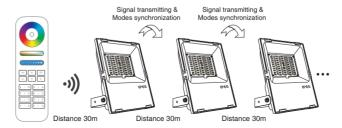
Input Voltage DC 24V, don't need to distinguish polarity on the connection

5. Signal transmitting

One lighting fixture can transmit the signals from the remote control to another lighting fixture within 30m, as long as there is a lighting fixture within 30m, the remote control distance can be limitless.

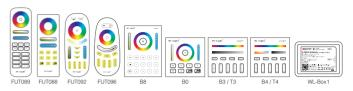
6. Modes synchronization

Different lighting fixture can work synchronously when they are started at different times, controlled by the same remote, under same dynamic mode and within 30m distance.



7. Link/Unlink

Compatible with these remote controls (Purchased separately)





Lighting can be working after linking with remote; for more details, pls read the remote instruction.

8. Attention

- When install the lighting fixtures, pls switch off the power to make sure the safty.
- The working power is high voltage alternating current, so it must be far away from people and must with ground connection.
- As the power is large, user must choose suitable power cable when connecting.
- Non-professional user cannot dismantle the lighting fixtures directly, otherwise, it may cause fire and electric shock.
- Please do not use lighting fixtures around the mental area and high magnetic field, otherwise, it will badly affect the control distance.
- Users must be correct, strict and solid to install the lighting fixtures; do not use the lighting fixtures on strenuous vibration area.



www.futlight.com
Made in China



